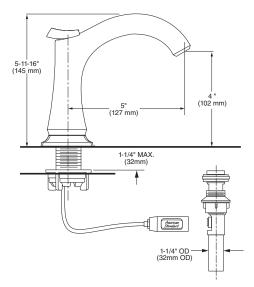


KALETA™ 2-HANDLE 8" WIDESPREAD BATH FAUCET





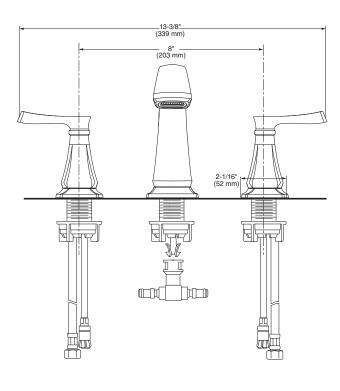






MODEL NUMBER:

7506801.002 Chrome finish.



Effortless elegance, leading-edge style and thoughtful innovation combine to make American Standard faucets the perfect choice for those who are unwilling to sacrifice style for performance.

GENERAL DESCRIPTION:

Non-metal valve bodies with reinforced brass sleeves and flexible hose connections for 6" to 12" (152 to 305 mm) installations. 1/4 turn washerless ceramic disc valve cartridges. Speed Connect drain with 1-1/4 inch (32 mm) tail piece.

1.5 gpm/5.7 L/min. maximum flow rate.

PRODUCT FEATURES:

- Speed Connect Installation System
 - Pre-assembled handles
 - Speed Connect Hoses
- Durable easy to clean.
- Ceramic Disc Valve Cartridges: Assures a lifetime of smooth handle operation and drip-free performance.
- Supply lines included.
- Lead Free: Faucet contains ≤0.25% total lead content

SUGGESTED SPECIFICATION:

2-Handle widespread bath faucet shall feature metal spout. Shall also feature 1/4 turn washerless ceramic disc valve cartridges. Shall also feature Speed Connect Installation System. Shall also feature non-metal Speed Connect drain. Fitting shall be American Standard Model # 7506801.002.

© 2018 AS America Inc. 3/18

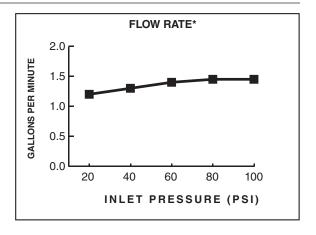


KALETA™ 2-HANDLE 8" WIDESPREAD BATH FAUCET

CODES AND STANDARDS

These products meet or exceed the following codes and standards:

ANSI A117.1 ASME A112.18.1 CSA B125.1 NSF 61/Section 9 NSF 372



Product Number	Description
7506801.002	Widespread lavatory. Metal lever handles. Speed Connect drain. Chrome finish.

Meets the American Disabilities Act Guidelines

ANSI A117.1 Requirements for the
physically challenged.